## **Union City Premier Acadamicos B01**

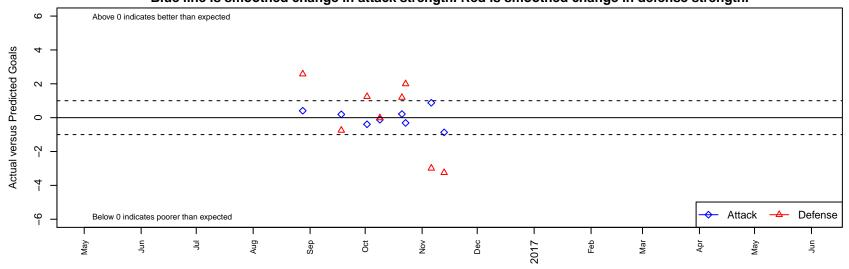
, CAN B01 total strength=1529 attack=14.7 defense=10.68 alt names used: UNION CITY PREMIER ACADÃf‰MICOS

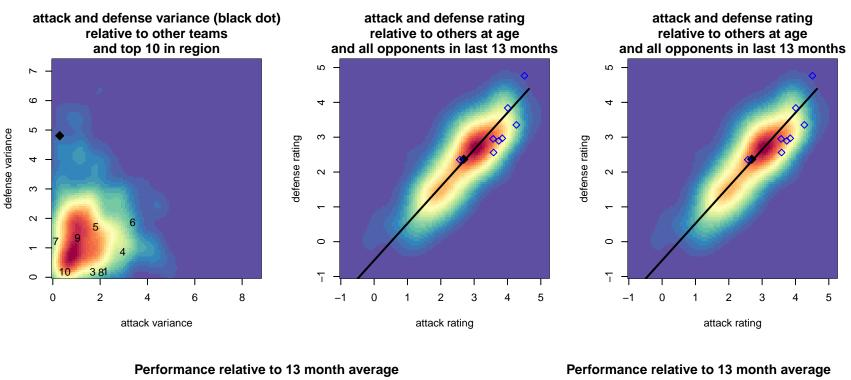
Venues played: 2016 FWRL CAN CRL U16

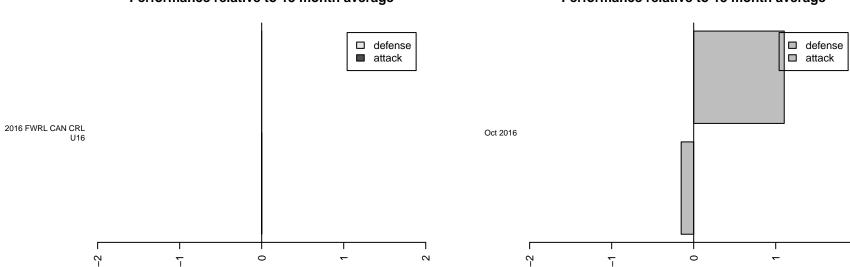
Union City Premier Acadamicos B01

Dots are actual minus expected GF (blue circles) and GA (red triangles).

Blue line is smoothed change in attack strength. Red is smoothed change in defense strength.

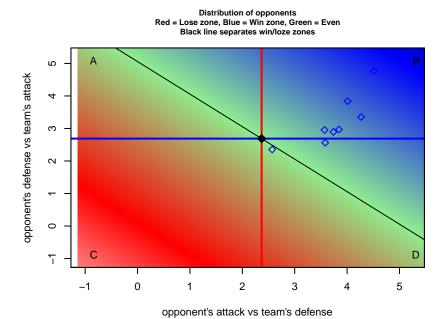






average number of goals per game relative to expected

average number of goals per game relative to expected



olot. A=Neither has attack advantage, B=Opponent has both attack and defense advantage, C=Opponent has both attack and defense disadvantage, D=Both have

date	home		away		venue	pred.home	pred.awa
16–11–13	Union City Premier Acadamicos B01	0	San Jose Earthquakes CV Pre-Academy II B01	7	2016 FWRL CAN CRL U16	0.87	3.75
16–11–06	Ravenswood SC Manchester United B01	6	Union City Premier Acadamicos B01	2	2016 FWRL CAN CRL U16	3.01	1.12
16–10–23	Union City Premier Acadamicos B01	0	Santa Clara Sporting Green B01	3	2016 FWRL CAN CRL U16	0.31	4.99
16–10–21	California Northstars B01	3	Union City Premier Acadamicos B01	1	2016 FWRL CAN CRL U16	4.19	0.79
16–10–09	Union City Premier Acadamicos B01	0	San Jose Earthquakes PDA B01	8	2016 FWRL CAN CRL U16	0.12	7.99
16–10–02	Livermore Fusion FC Maroon B01	0	Union City Premier Acadamicos B01	1	2016 FWRL CAN CRL U16	1.24	1.39
16-09-18	Santa Clara Sporting White B01	4	Union City Premier Acadamicos B01	1	2016 FWRL CAN CRL U16	3.25	0.80
16-08-28	El Camino Real Salinas Galaxy B01	4	Union City Premier Acadamicos B01	1	2016 FWRL CAN CRL U16	6.58	0.59